

DIGITALBRAZILIAN PUBLISHING SECTOR

Base Year - 2022

Ebook & Audiobook



DIGITAL BRAZILIAN PUBLISHING SECTOR



This is the only study on the subject in Brazil



Industry analysis - ebook & audiobook



Conducting the study periodically makes it possible to analyze the performance of the publishing digital market over the years



Nielsen BookData

HIGHLIGHTS

Base Year - 2022

In 2022, publishers' revenue grew by 35% (nominal) from ebooks and audiobooks sales. In real terms this growth was 28% (inflation variation - IPCA - was 5.79%)

The Educational category started to be considered in the study "base year 2022" through the educational publishers' revenue with Educational Platform. In 2022 this revenue was R\$27 million.



This growth was driven by the "Other Categories" revenue segment, with a nominal growth of 104%. In this segment, Online Libraries were the highlight, with a nominal growth of 69%.

Publishers' revenue from the ebooks and audiobooks sales has increased by 95% in real terms over the past 4 years.

Access historical data at: http://snel.org.br/pesquisas or http://cbl.org.br/servicos/pesquisas-de-mercado

Nielsen BookData

PRODUCTION



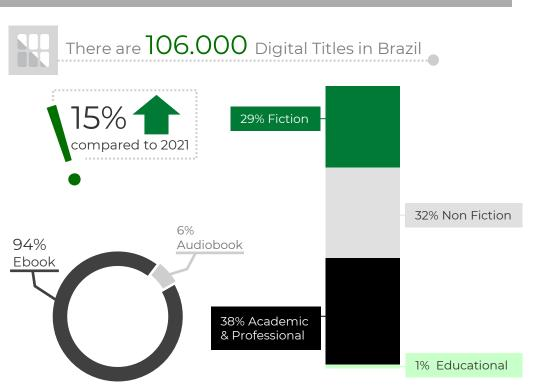


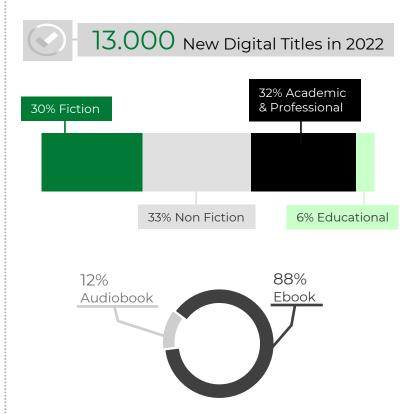
Nielsen BookData



Publishers' Digital Production

1st year with Educational category





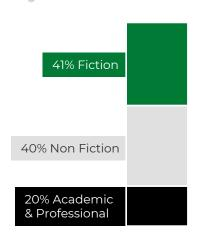
SALES

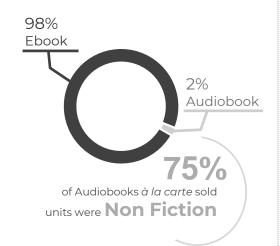


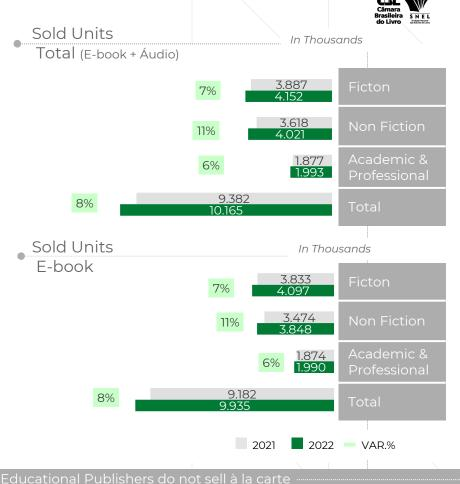


Sold Units - à la carte









Nielsen BookData

Revenue - à la carte

 \dot{A} la carte \rightarrow sale of an entire unit



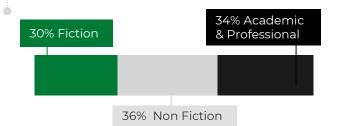


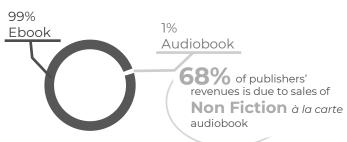
Revenue - R\$

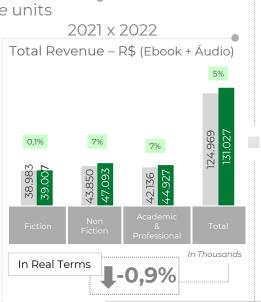
FBook - à la carte

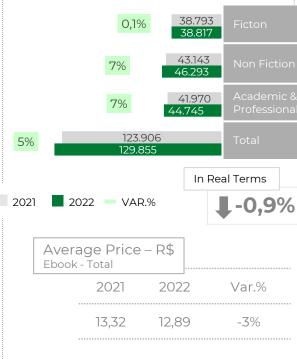
In Thousands











Other Revenue Categories

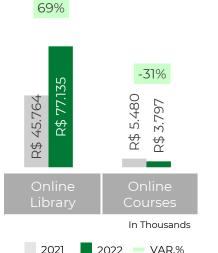
Nielsen BookData



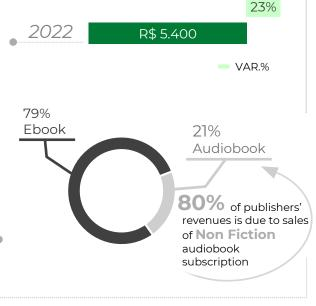
Revenue Subscriptions

In Thousands



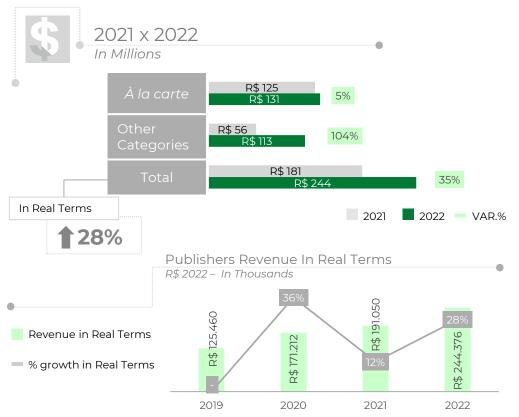






R\$ 4.397

Total Revenue (à la carte + Other Categories)



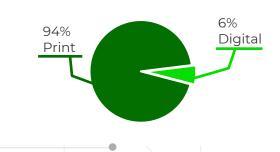
Nielsen BookData



Publishers Revenue – Printed x Digital



Printed x Digital → Educational Category considered for the first time.



Nielsen BookData

METHODOLOGY









Methodolog

Study

The Study is sponsored by the Brazilian Association of Book Publishers (SNEL) and the Brazilian Book Chamber (CBL) and developed by Nielsen BookData.

Data Collection Process

The gathering information process is executed through an online form, provided by Nielsen BookData Systems to Brazilian publishers.

Survey

The survey questions are about Publishers' production and Publishers' sales – Ebboks and Audiobooks, considering published titles, New digital ISBNs, Sold Units, and the different types of publishers revenue in due the different types of ebooks and audiobooks sales.

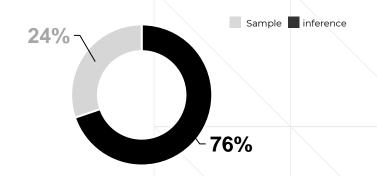
The survey 2023, base year of 2022, started to consider the Educational Category through of Educational Platforms.

Printed x Digital

Comparisons between the printed book publishing market and the digital publishing market use data from publishers' sales to the market. Therefore, sales to the government were excluded. The data were extracted from: Production and sales - Brazilian Publishing Sector – Base Year 2022

Sample

Sample: publishers who aswered the survey two years in a row. The sample coverage is 76% of the revenue for the survey base year 2022.




Inference

Based on the variations measured in relation to the previous year, the statistical inference process is applied to reach the total market values.

Real Terms

Data in real terms are calculated according to the IPCA (Cosumer Prices Index Broad, in Portuguese) by IBGE (Brazilian Institute of Geography and Statistics, in portuguese). In 2022 the IPCA registered a variation of 5.79%.





mariana.bueno.consultant@nielseniq.com producao.vendas@nielseniq.com